Table of Contents


Welcome to Finish Line TELPAS				
	Jnit 1 Liste	ening and Speaking	7	
	Lesson 1	Object Identification, I	8	
	Lesson 2	Talk About It	12	
I	Lesson 3	Tell a Story	16	
I	Lesson 4	Compare and Contrast	20	
I	Lesson 5	What's Happening?	24	
	Lesson 6	Listen and Understand: Nonfiction	28	
	Lesson 7	Look Closely	40	
	Lesson 8	What Are They Doing?	44	
	Lesson 9	Describe What You See	48	
	Lesson 10	Listen and Understand: Storytime	52	
	Lesson 11	How Do I Get There?	64	
	Lesson 12	Opinions	68	
	Lesson 13	Predictions	72	
l	Lesson 14	Object Identification, II	76	
	Lesson 15	Sequence	80	

Unit 2 Rea	ding	85
Lesson 16	Word Identification	86
Lesson 17	Cloze Sentences, I	88
Lesson 18	Picture Description	92
Lesson 19	Cloze Sentences, II	96
Lesson 20	Reading Nonfiction	100
Lesson 21	Reading Fiction	108
Lesson 22	More Nonfiction	116
Lesson 23	More Fiction	124
Unit 3 Writ	ting	133
Lesson 24	Tell Me About It	134
Lesson 25	Academic Writing	138
Lesson 26	Guess What Happened to Me?	143
Lesson 27	Tell Me How You Do That	147
Lesson 28	Writing About Literature	152
Lesson 29	Journal Writing	157



Compare and Contrast

- First, describe at least two ways these pictures are similar.
- Next, describe at least two ways these pictures are different.







Compare and Contrast




- First, describe at least two ways these pictures. are similar.
- Next, describe at least two ways these pictures are different.












- First, describe at least two ways these pictures. are similar.
- Next, describe at least two ways these pictures are different.







Compare and Contrast



- First, describe at least two ways these pictures. are similar.
- Next, describe at least two ways these pictures are different.





What Are They Doing?

Listen to the audio. Draw a line from the box to the picture that best matches what you hear.

1. 2 $\boxed{((1))}$





Listen to the audio. Draw a line from the box to the picture that best matches what you hear.

2.









2





Listen to the audio. Draw a line from the box to the picture that best matches what you hear.

3. 2 ((t





Listen to the audio. Draw a line from the box to the picture that best matches what you hear.

4. 2 ((t