PART 1 Initial Consonants

Directions



Look at the picture in the box at the beginning of the row.




Say the name of the picture.

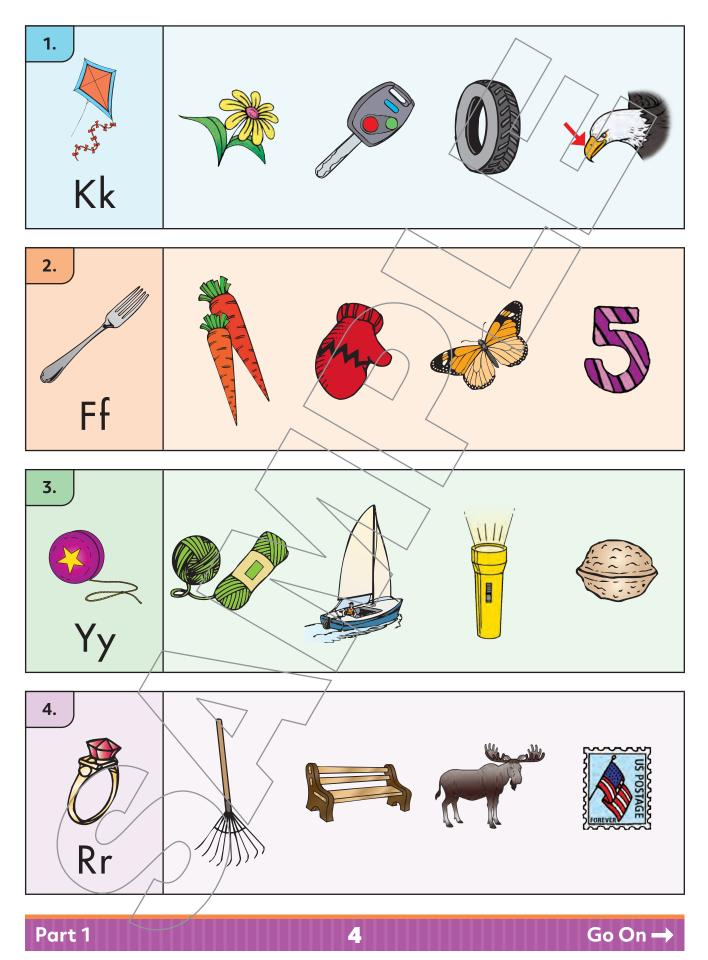
Then name the other pictures in the row.



Circle the picture that has the same beginning sound as the picture in the box.



Now turn the page and begin.



PART 2 Initial Consonants

Directions



Look at the picture on the left side of the box.




Say the name of the picture.

Then name the other pictures in the box.



Draw a line to the picture on the right that has the same **beginning** sound.



Now turn the page and begin.

